



# BRILEY FARM LOT 5

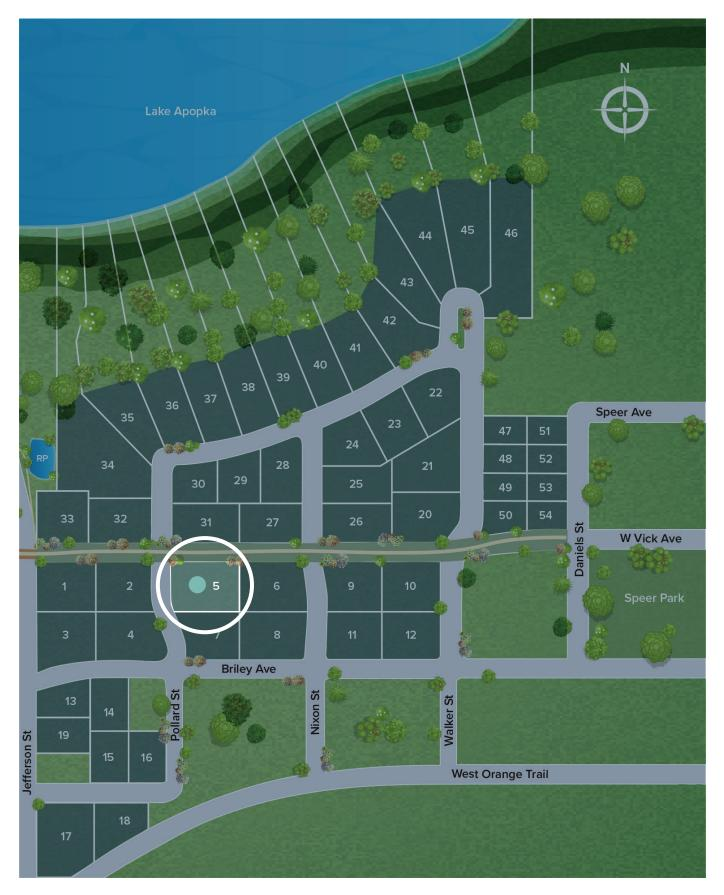


Design SPECIFICATIONS-INC.

Each Element home is a work of art in progress. Subtle changes from what is represented in these specification pages may occur as the home develops. Materials, colors & textures are represented as accurately as possible. However, many of the materials used are natural products and variations in color and texture are part of the inherent beauty of these materials.

#### ehbfl.com

### BRILEY FARM LOT 5 SPEC | LOT LOCATION





ELEMENT

Design SPECIFICATIONS - INC.

### BRILEY FARM LOT 5 SPEC | EXTERIOR



ROOF: Metal: Dove Gray



STUCCO: Sherwin Williams SW9166 Drift Of Mist




WOOD ELEMENTS: Stained TO Match Interior Wood Flooring, Slightly Darker Minwax 271 Classic Gray



SHUTTERS: Sherwin Williams SW 7674 Peppercorn



WINDOWS: Black Upgrade Interior Side: Black



TRIM/SOFFIT: Sherwin Williams SW9166 Drift Of Mist



FRONT PORCH CEILING: Painted Main House Color, Sherwin Williams SW9166 Drift Of Mist



DRIVEWAY PAVERS: Tremron Mega Old Town Glacier Confirm Samples



EXTERIOR LIGHTING: Hinkley Langston Collection Matte Black Sizes T.B.D During Lighting Take Off





SPECIFICATIONS - INC.

### BRILEY FARM LOT 5 SPEC | BACK PORCH CEILING



Stained T&G



Minka F896-65-CL Coal 65"



Stained T&G Minwax: 271 Classic Gray





specifications - INC.

## BRILEY FARM LOT 5 SPEC | EXTERIOR FIREPLACE



CONCEPT PHOTO: Gas- With Log Set Stucco, W/ Wood Stained Mantel



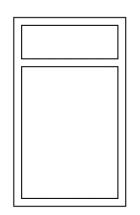
Stained T&G Minwax: 271 Classic Gray





specifications - INC.

### BRILEY FARM LOT 5 SPEC | SUMMER KITCHEN \*\*UPGRADE\*\*



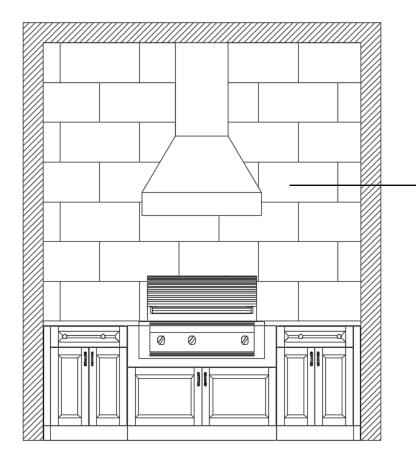
CABINET: Challenger Designs Slab Door



FINISH: Textured Gray Glimmer



COUNTERTOP: Steel Gray Leathered Granite Edge; Eased \*Pending Sample Review\*





BACKSPLASH: Tesoro Armani Light Grey Matte 12x24 Brick Joint, Full Height, Run to Ceiling Grout: Mapei Iron





sign specifications - INC.

#### BRILEY FARM LOT 5 SPEC SUMMER KITCHEN APPLIANCES & PLUMBING \*\*UPGRADE\*\*




GRILL: Artisan Gas Grill AAEP-32 32" Stainless



HOOD: Artisan Gas Grill AK7836CS 36" Stainless

### BRILEY FARM LOT 5 SPEC | GARAGE



GARAGE DOOR STYLE: Coachman Series One CDSU/CD12 FINISH: Sherwin Williams SW7674, Peppercorn

Sherwin Williams SW 7674 Peppercorn



GARAGE FLOOR: Epoxy La Siesta \*\*Upgrade\*\*





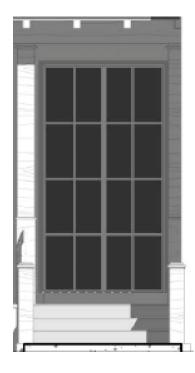


### BRILEY FARM LOT 5 SPEC | RAILING



White Aluminum Design As Shown

### BRILEY FARM LOT 5 SPEC | FRONT DOOR & DOOR HARDWARE



HAND CRAFTED **IRON DOORS:** Per Plan Finish: Black

Handcrafted Iron Doors H100 Black





)eingspecifications-inc.

BRILEY FARM LOT 5 SPEC | INTERIOR DOORS, HARDWARE & PAINT






Kwikset Halifax Square Matte Black

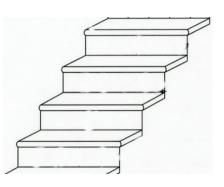
8'-0" Solid Core 1 Panel Shaker Square Painted Trim Color

> Walls: Sherwin Williams SW7015, Repose Gray 50% Trim: White Ceilings: White (Level 4 Orange Peel on walls)

#### BRILEY FARM LOT 5 SPEC | STAIR RAILING & PAINT \*\* UPGRADE\*\*



PICKETS: Matte Black Iron



STAIR TREADS: Stained to Match Wood Flooring STAIR RISERS: Painted White



Treads and Handrail Stained to match Interior Wood Flooring Anderson Tuftex: 15027 Pembridge





PECIFICATIONS - INC.

### BRILEY FARM LOT 5 SPEC | INTERIOR TRIM

STANDARD:

8" Flat Stock Base Board, 4" Flat Stock door trim, Flat Stock windowsill, and Cove Crown in main living areas and Primary Suite Only



Cove Crown



Door Casing

ADD - Trim Upgrades:

- 1. Full Window Casement in whole home
- 2. Crown in Secondary bedrooms and hallways



Windowsill



Fully Cased Window Surround W/ Sill





specifications - INC.

### BRILEY FARM LOT 5 SPEC | FLOORING



WOOD FLOORING:: Anderson Tuftex: 15027 Pembridge

### BRILEY FARM LOT 5 SPEC | FOYER

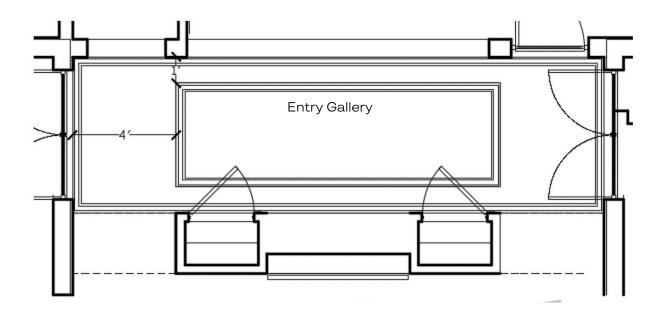






SPECIFICATIONS - INC.

### BRILEY FARM LOT 5 SPEC | FOYER ENTRY WALL





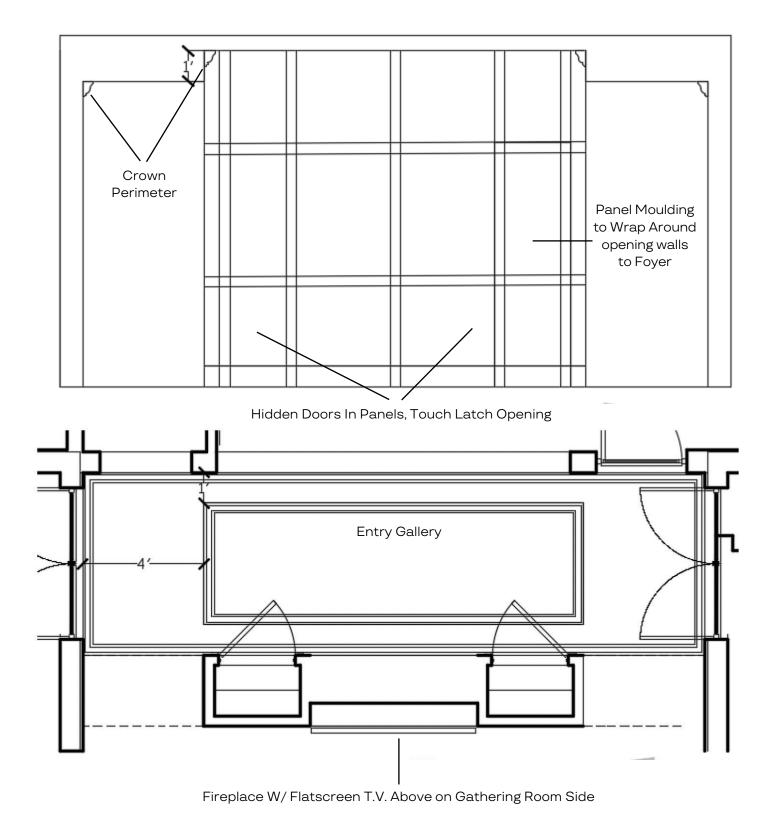
Concept Photo, Hidden Closet Doors & Paneling Painted Trim Color





Design SPECIFICATIONS-INC.

### BRILEY FARM LOT 5 SPEC | FOYER ENTRY WALL & CEILING



Panel Moulding Painted Trim Color

HOME BUILDERS





### BRILEY FARM LOT 5 SPEC | GATHERING ROOM CEILING CONCEPT

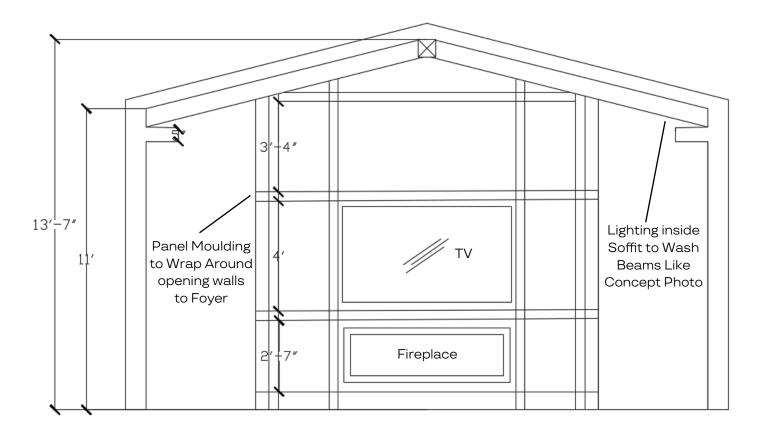


Concept Photo Vaulted Ceiling – Wood Beams Painted Trim Color W/ Lighting, No T&G

BRILEY FARM LOT 5 SPEC | GATHERING ROOM LIGHTING



BRILEY FARM LOT 5 SPEC | GATHERING ROOM WALL & CEILING DETAIL





Linear Gas Fireplace W/ Log Set No Glass

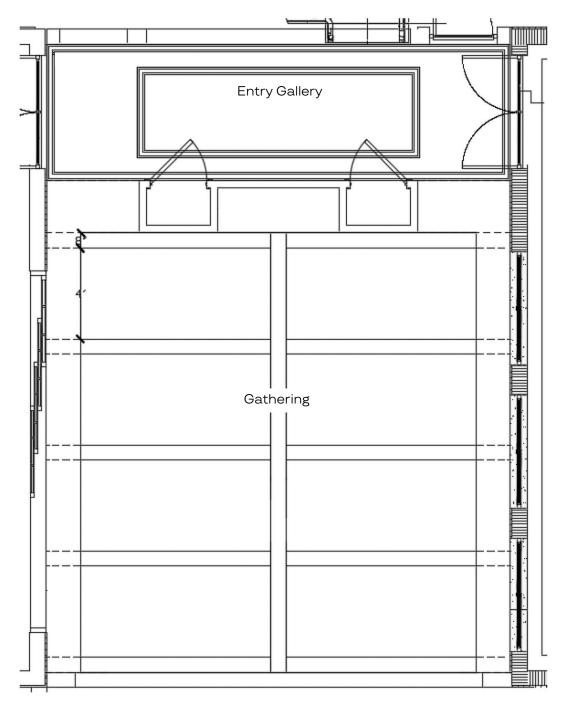


Panel Moulding & 8" Wood Beams Painted Trim Color





specifications - INC.



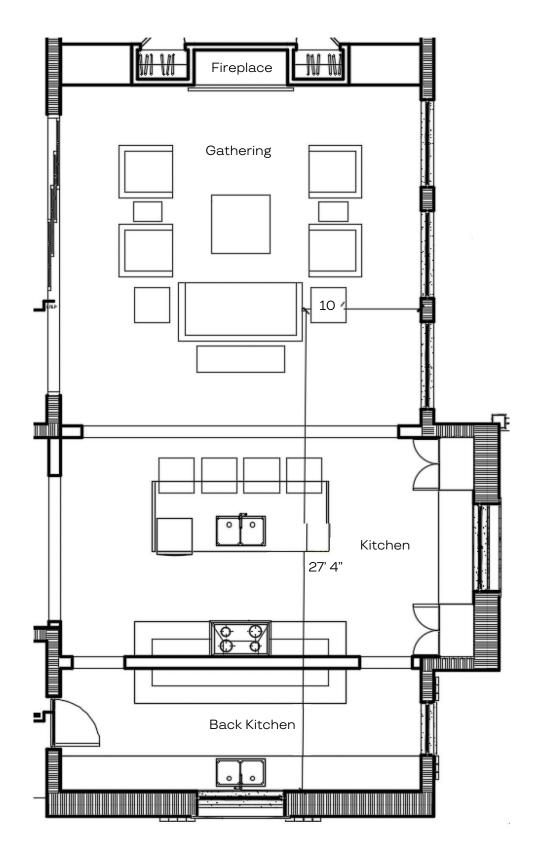
Panel Moulding & 8" Square Wood Beams Painted Trim Color





Jeingn SPECIFICATIONS - INC.

BRILEY FARM LOT 5 SPEC | GATHERING ROOM FLOOR OUTLET

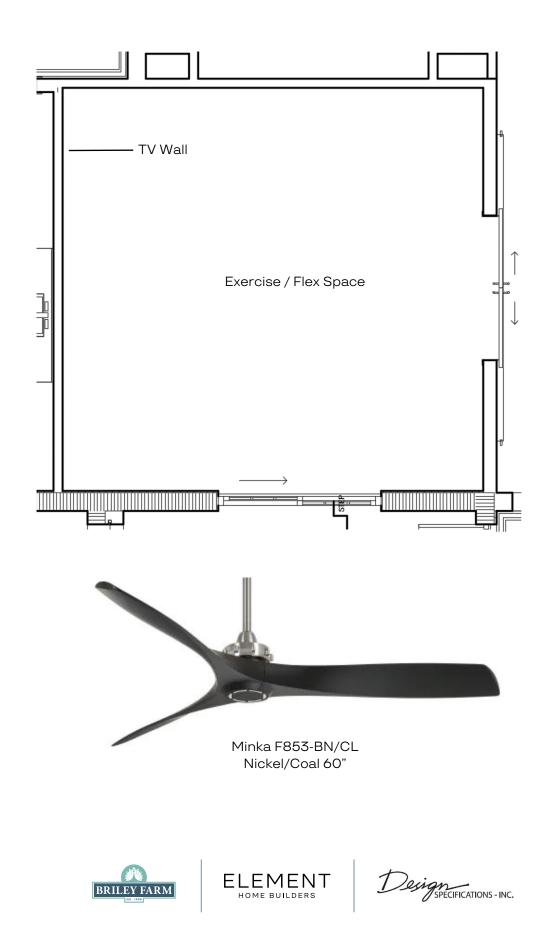






) eight specifications - INC.

### BRILEY FARM LOT 5 SPEC | EXERCISE/FLEX ROOM



#### BRILEY FARM LOT 5 SPEC | EXERCISE/FLEX ROOM



WOOD FLOORING: Anderson Tuftex: 15027 Pembridge



BARN DOORS SAME AS MAIN INTERIOR DOORS: Glass Panel, 8'-0" Solid Core 1 Panel Shaker Square Painted Trim Color

Emtek Hercule Smooth Door Pull Flat Black



Emtek Modern Rectangular Face Mount Hanger Flat Black





Specifications - INC.



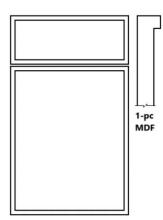
Integrated Cabinet Hood at Upper Cabinets





Design-SPECIFICATIONS-INC.

### BRILEY FARM LOT 5 SPEC | KITCHEN



Perimeter & Island Door Style: Vance



Perimeter Cabinet Finish: Folkstone



Island Cabinet Finish: Black



CABINET HARDWARE: Perimeter Richleau: #873 6" Matte Black



COUNTERTOPS: Quartz: Sonno Calacatta Infinity Full height Backsplash & Waterfall Island Edge: Eased



Kitchen Island Quorum 6802-6965 Black & Satin Nickel 19"Dia x 19.5"H Qty 2



CABINET HARDWARE: Island Richleau: #873 6" Brushed Nickel





specifications - INC.

### BRILEY FARM LOT 5 SPEC | MAIN KITCHEN PLUMBING



Cape Dory 33" Undermount Cast Iron – White Center Drain

Kohler K5864

Kohler K22972 Crue Single Hole Pull Down Matte Black





SPECIFICATIONS - INC.

#### BRILEY FARM LOT 5 SPEC | KITCHEN APPLIANCES \*\* UPGRADE\*\*





COOKTOP: Thermador PCG366W 36" Gas 6 Burners

REFRIGERATOR & FREEZER: Thermador 24" Fridge T24IR905SP & 24" Freezer T24IF905SP Water & Ice, Stainless





BEVERAGE COOLER: Zephyr PRB24C01CG 24" Stainless



DISHWASHER: Thermador DWHD560CFP Stainless

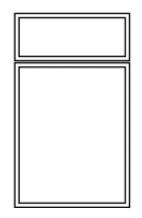
MICROWAVE: Thermador MB30WP 30" Built-in Stainless Oven: Thermador PO301W 30" Single Built-in Oven, Stainless







### BRILEY FARM LOT 5 SPEC | BACK KITCHEN



PERIMETER DOOR STYLE: Wind



PERIMETER CABINET FINISH: Sherwin Williams Light French Gray



COUNTERTOPS: Quartz: Sonno Calacatta Infinity Edge: Eased

BACKSPLASH:

Full Height to Ceiling Soho

7x8 Grout: Mapei White

Albatross Hex White Field Matte



UPPER FLOATING SHELVES: London Fog Wash



Kichler 45943BL 8" Tall Qty 2



DISHWASHER: Thermador DWHD560CFP Stainless



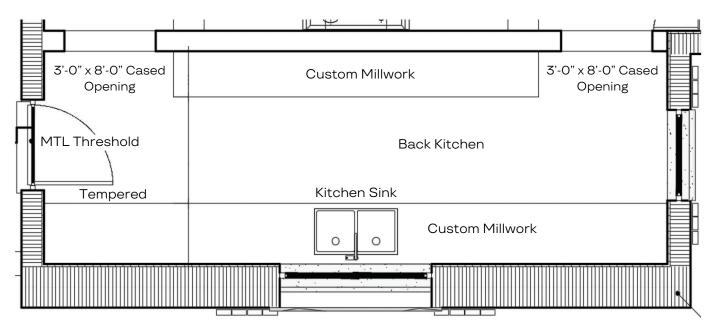
CABINET HARDWARE: Richleau: #873 6" Matte Black





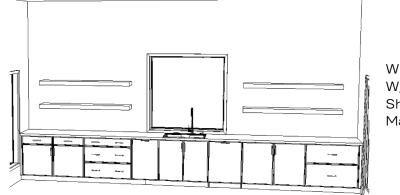


## BRILEY FARM LOT 5 SPEC | BACK KITCHEN

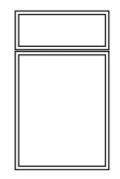


WINDOW WALL:

Lower Cabinets, Upper Shelves Opposite wall with Entry Opening- Cabinet Storage



Window Wall W/ Shelves, & Lighting Shelves Stained to Match Wood Flooring



PERIMETER DOOR STYLE: Wind



PERIMETER CABINET FINISH: Sherwin Williams Light French Gray



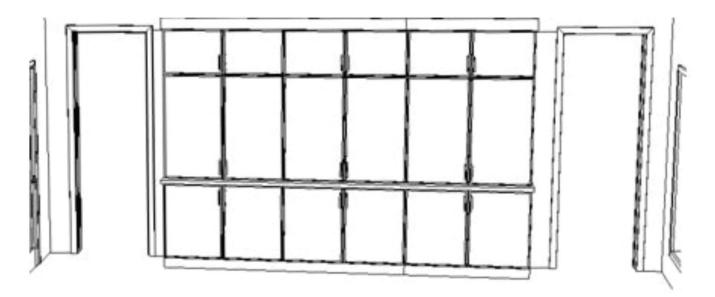


ELEMENT

HOME BUILDERS

UPPER FLOATING SHELVES:





Opposite Wall with Entry Opening- Solid Cabinet Storage 18" Deep or Less Or Similar Design For Storage



PERIMETER CABINET FINISH: Sherwin Williams Light French Gray





Design SPECIFICATIONS - INC.

## BRILEY FARM LOT 5 SPEC | BACK KITCHEN PLUMBING



Kohler K5864 Cape Dory 33" Undermount Cast Iron – White Center Drain

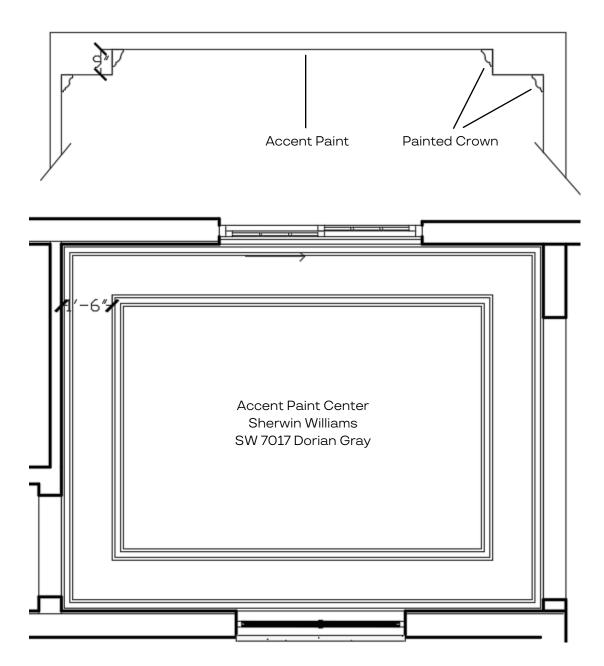
Kohler K22972 Crue Single Hole Pull Down Matte Black







### BRILEY FARM LOT 5 SPEC | DINING ROOM CEILING





Sherwin Williams SW 7017 Dorian Gray





specifications - INC.

## BRILEY FARM LOT 5 SPEC | DINING



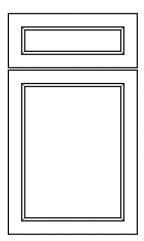
Kichler 52503BK 63"W x 17.5"D x 25.25"H





Design

### BRILEY FARM LOT 5 SPEC | LAUNDRY 1ST FLOOR



CABINET STYLE:

Shaker

CABINET FINISH: White



COUNTERTOPS: Quartz: Sonno Lagoon Edge: Eased



CABINET HARDWARE: Richleau Polished Chrome Drawers: Pull BP8716128140 Doors: Knob BP872634140





BACKSPLASH: Tesoro - MMXCONTDOLDMHX Contempo Dolomite Diamond Hex Grout: Mapei White 00

FLOORING: Mohawk Sinova, Cement Grey. Grout: Mapei Silver 27



Kohler K596-CP Simplice Chrome



Signature Hardware Medford 25" undermount Acrylic, White



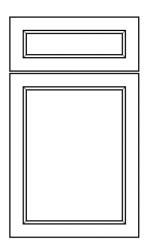
FLOATING SHELF: Mist






SPECIFICATIONS - INC.

#### BRILEY FARM LOT 5 SPEC | LAUNDRY PASSAGE BENCH & STORAGE



CABINET STYLE: Shaker



CABINET FINISH: White



TOP/SEAT: Mist



HOOKS: Richleau NH7701900 Matte Black



Inspiration Photo Painted Trim Color, Seat Stained Mist Stain



Monarch Drawing





Jeingn SPECIFICATIONS - INC.

### BRILEY FARM LOT 5 SPEC | POWDER BATH

VANITY WALL: Shiplap Accent Color 3 Remaining Walls: Lighting: Hanging Pendant & Can Mirror: Framed Free hang Supplied By Design Specifications



SPECIAL CONFIGURATION: 3 Drawers, Fit interior of drawers around plumbing to maximize storage space



FLOORING: Tarmac: Sanibel Carrara/Dolomite Grout: Mapei White 00



CABINET HARDWARE: Richleau: Matte Black/Brushed Nickel 8016"





specifications - INC.

#### BRILEY FARM LOT 5 SPEC | POWDER BATH PLUMBING



Delta Nicoli Widespread Brushed Nickel



Kohler K-20000-0 Caxton Rectangular 20.25" Undermount



Kohler K-26077-0 Kingston Comfort Height 2 piece elongated toilet



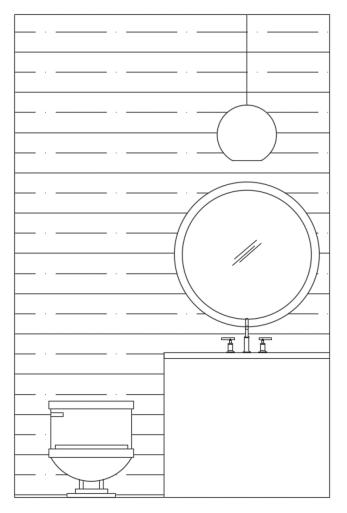
Center Pendant; Bellevue SH70068BN 12"Dia Brushed Nickel





SPECIFICATIONS - INC.

## BRILEY FARM LOT 5 SPEC | POWDER VANITY WALL \*UPGRADE\*





Concept Photo

Accent Painted Shiplap Vanity Wall



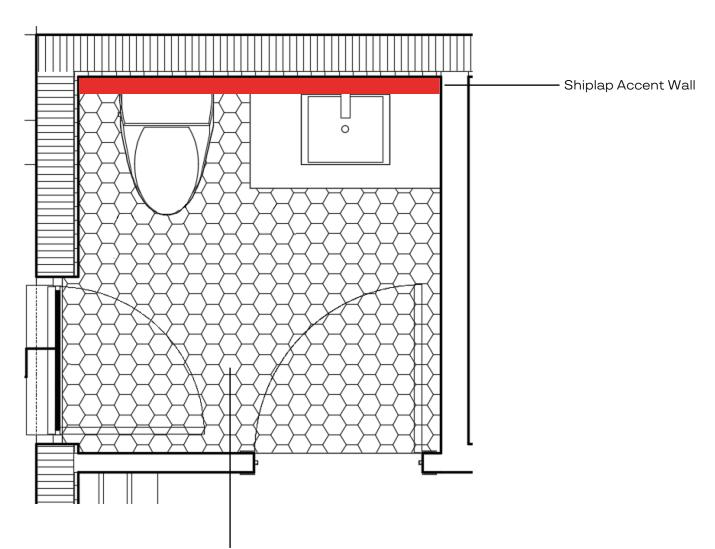
SHIPLAP WALL ACCENT PAINT: Sherwin Williams SW7069, Iron Ore





specifications - INC.

# BRILEY FARM LOT 5 SPEC | POWDER VANITY WALL \*UPGRADE\*





FLOORING: Tarmac: Sanibel Carrara/Dolomite Grout:





Design specifications - INC.

### BRILEY FARM LOT 5 SPEC | MASTER BEDROOM CEILING CONCEPT



Concept Photo Tray With Crown & Painted Shiplap Paint Trim Color



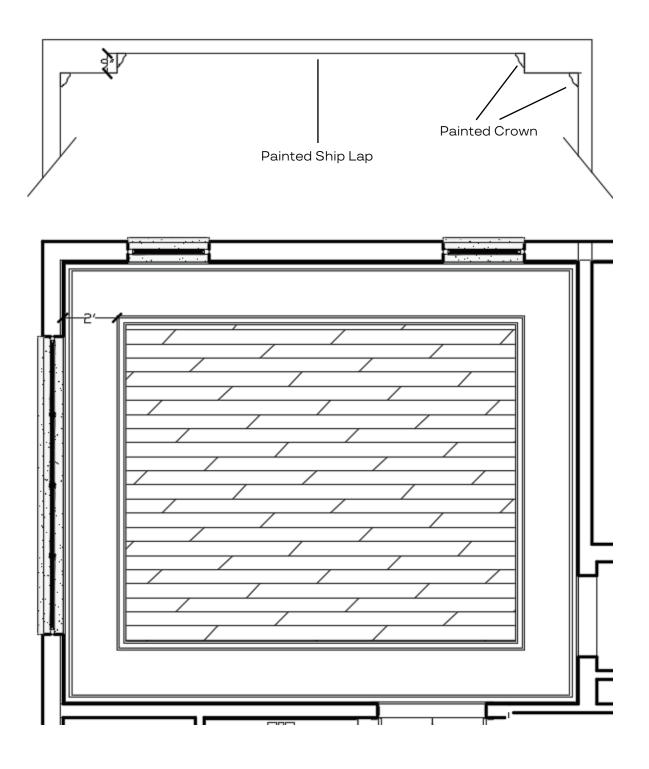
Minka F853-WH White 60"





SPECIFICATIONS - INC.

### BRILEY FARM LOT 5 SPEC | MASTER BEDROOM CEILING

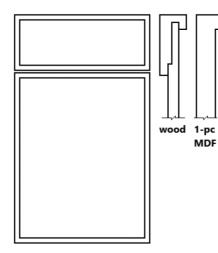






Design-specifications-inc.

### BRILEY FARM LOT 5 SPEC | MASTER BATH





CABINET FINISH: River Rock



COUNTERTOPS: Quartz: Pompeii Valley Frost BQ2609 Edge: Eased



CABINETS:

Jackson

CABINET HARDWARE: Richleau: Brushed Nickel 5632 6"



FLOORING: TESORO: Carrara Ultra White 20x20, Install Offset Grout: Mapei White 00 SHOWER WALLS: Tesoro Vetri Bianco 4x12 Offset Grout: Mapei Warm Gray 93




SHOWER FLOOR & BACK OF NICHE: FOSMETRSBWBCTHBD Tesoro Sliced Basketweave Bianco Carrara/Thassos Dot Grout: Mapei White 00





SPECIFICATIONS - INC.



Oxygen 3-650-1314 5.25"Dia Smoke Ombre Qty 4- 2 At Each Vanity





Design SPECIFICATIONS - INC.

#### BRILEY FARM LOT 5 SPEC | MASTER BATH PLUMBING



Kohler Occasion Widespread W/ Cross Handles Brushed Nickel



Kohler K-20000-0 Caxton Rectangular 20.25" Undermount





SHOWER: Rainhead \*\*Upgrade Kohler K13689 10" Brushed Nickel



SHOWER: Kohler Occasion Cross Handles Brushed Nickel





specifications - INC.

#### BRILEY FARM LOT 5 SPEC | MASTER BATH PLUMBING



Wyndham Collection WCOBT101267SWTRIM Carissa 67" Free Standing acrylic Soaking Tub





Kohler KT27025 Occasion Tub Filler Brushed Nickel

Kohler K-26077-0 Kingston Comfort Height 2 piece elongated toilet





SPECIFICATIONS - INC.

### BRILEY FARM LOT 5 SPEC | MASTER CLOSETS



Primary Closet: Melamine White W/ Metal Rod ADD: Bank of drawers from floor up and 2 hampers





) eign specifications - INC.

## BRILEY FARM LOT 5 SPEC | MASTER CLOSET

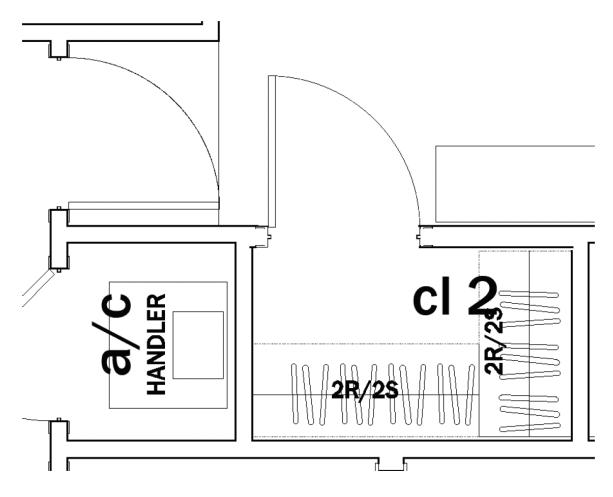


Maxim 28664CLPC Chrome 25"Dia





specifications - INC.



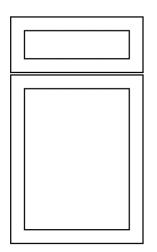
Flip Pocket Door and replace with swing door for Better T.V. Alignment





Design-SPECIFICATIONS-INC.

### BRILEY FARM LOT 5 SPEC | BATH #2 DN





CABINET FINISH: Black



COUNTERTOPS: Quartz: Pompeii White Lightning Edge: Eased



CABINETS:



CABINET HARDWARE: Richleau BP79538195 Brushed Nickel



SHOWER FLOOR & BACK OF NICHE: Eclipse Dolomite, Iceberg & White Grout: Mapei White 00



FLOORING: Mohawk: Boswell Cool Grey 12x24, install offset Grout: Mapei Alabaster 01




SHOWER WALLS: Mohawk: Boswell Cool Grey 12x24, install offset Grout: Mapei Alabaster 01





SPECIFICATIONS - INC.

### BRILEY FARM LOT 5 SPEC | BATH #2 DN





SHOWER WALLS: Mohawk: Boswell Cool Grey 12x24, install offset



Designers Fountain 93303-BN Brushed Nickel





Design-SPECIFICATIONS - INC.

#### BRILEY FARM LOT 5 SPEC | BATH #2 DN PLUMBING



Moen Belfield Widespread Faucet Brushed Nickel



Kohler K-20000-0 Caxton Rectangular 20.25" Undermount





Moen Belfield Brushed Nickel



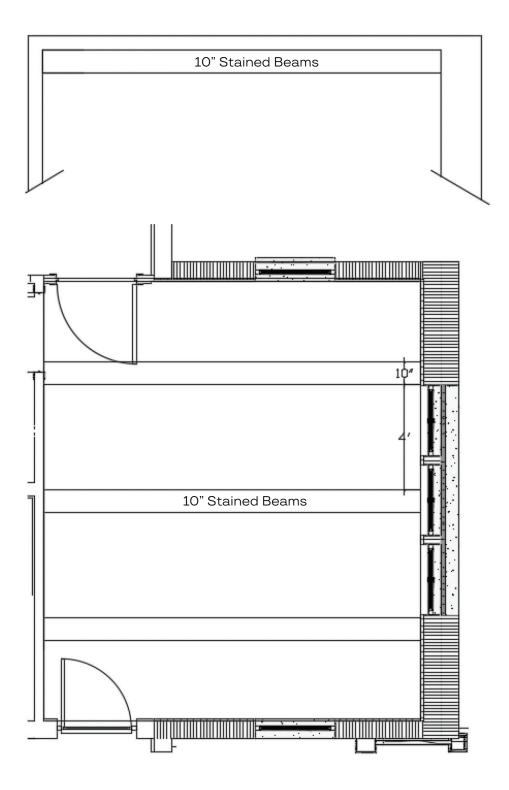
Kohler K-26077-0 Kingston Comfort Height 2 piece elongated toilet





esign SPECIFICATIONS - INC.

### BRILEY FARM LOT 5 SPEC | OFFICE/BEDROOM #3 DN





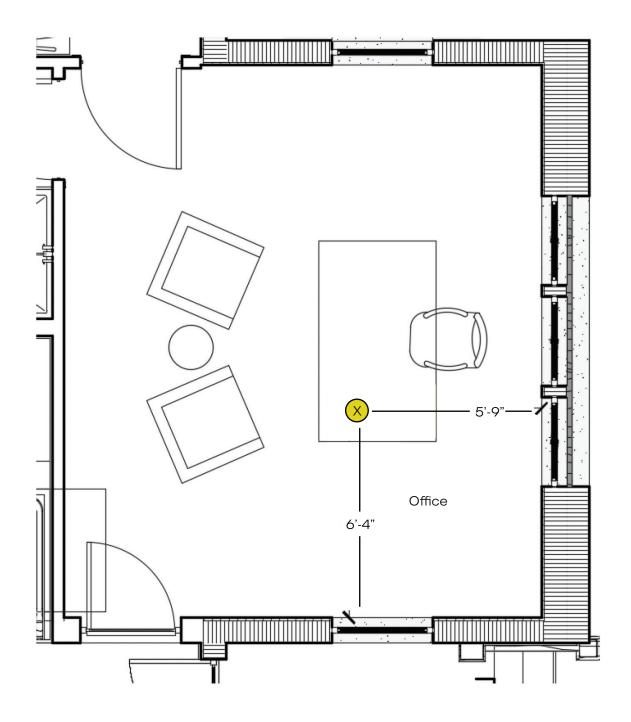
STAINED BEAMS: Minwax: 271 Classic Gray





SPECIFICATIONS - INC.

BRILEY FARM LOT 5 SPEC | OFFICE/BEDROOM #3 DN FLOOR OUTLET






ELEMENT

)eign\_ specifications-inc.

### BRILEY FARM LOT 5 SPEC | OFFICE/BATH DN #3







CABINET HARDWARE: Richleau: Matte Black 8726



CABINET FINISH: Saluda



COUNTERTOPS: Quartz: Pompeii Wood Ash BS124 Edge: Eased



SHOWER FLOOR & BACK OF NICHE: Tarmac – Bardiglio Offset polished Grout; Mapei White 00



FLOORING: Emser F23ACCET01224 12x24 Install Offset Grout: Mapei Cobblestone 103




SHOWER WALLS: Tesoro – KPCEARTSNOW412G Earth Snow 4x12 Install Offset Grout: Mapei White 00





SPECIFICATIONS - INC.

### BRILEY FARM LOT 5 SPEC | OFFICE/BATH DN #3





Kichler 45497BK Black





eign specifications - INC.

#### BRILEY FARM LOT 5 SPEC | OFFICE/BATH DN #3



Delta Nicoli Widespread Matte Black



Kohler K-20000-0 Caxton Rectangular 20.25" Undermount



Delta Nicoli Shower Faucet Matte Black



Kohler K-26077-0 Kingston Comfort Height 2 piece elongated toilet





specifications - INC.

#### BRILEY FARM LOT 5 SPEC | FAMILY LOFT UP



### BRILEY FARM LOT 5 SPEC | LAUNDRY 2ND FLOOR



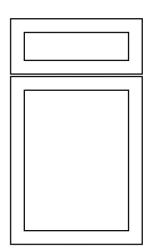
FLOORING: Mohawk Sinova, Cement Grey. Grout: Mapei Silver 27





specifications - INC.

### BRILEY FARM LOT 5 SPEC | BATH #4 UP



CABINETS: Atlas



CABINET FINISH: Denali



COUNTERTOPS: Quartz: Sonno C-Supreme Edge: Eased



CABINET HARDWARE: Richleau: 7853 Brushed Nickel



SHOWER FLOOR & BACK OF NICHE: Elysium – M233 Aether Loft Grout: Mapei White 00



FLOORING: Emser – Porto II white matte 12x24 Grout: Mapei Warm Gray 93



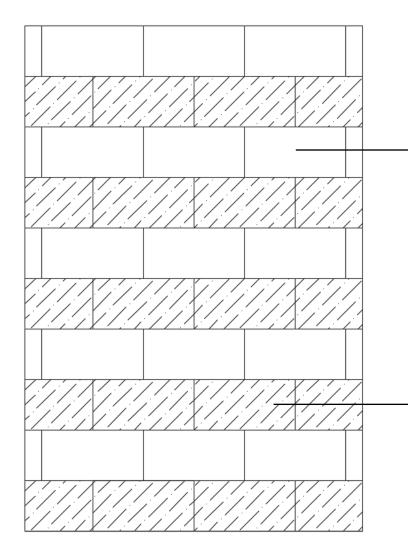
SHOWER WALLS: Emser Porto II white matte and Porto White Polished Alternating Rows of Polished & Matte For "Cabana Stripe" 12x24 Grout: Mapei Warm Gray 93





SPECIFICATIONS - INC.

#### BRILEY FARM LOT 5 SPEC | BATH #4 UP





SHOWER WALLS: Emser Porto II White Matte- Alternating Rows of Polished & Matte For "Cabana Stripe"



SHOWER WALLS: Emser Porto II White Matte- Alternating Rows of Polished & Matte For "Cabana Stripe"



Kichler 55002NI Brushed Nickel





SPECIFICATIONS - INC.

### BRILEY FARM LOT 5 SPEC | BATH #4 UP PLUMBING



Kohler K27399 Riff Widespread Brushed Nickel



Kohler K-20000-0 Caxton Rectangular 20.25" Undermount





Kohler TS27404 Riff Brushed Nickel




Kohler K-26077-0 Kingston Comfort Height 2 piece elongated toilet





specifications - INC.

#### BRILEY FARM LOT 5 SPEC | BATH #5 UP



CABINETS: Shaker



CABINET HARDWARE: Richleau: Matte Black 8726



CABINET FINISH: Saluda



COUNTERTOPS: Quartz: Pompeii Wood Ash BS124 Edge: Eased



SHOWER FLOOR & BACK OF NICHE: Tesoro FOSMETRHEXTHBABL Metropolitan Blend Hex: Thassos, Bardiglio, Black Grout: Mapei White 00



FLOORING: Mohawk – T839 Beaubridge Smokey Grey 12x24 Install Offset Grout: Mapei Iron 07



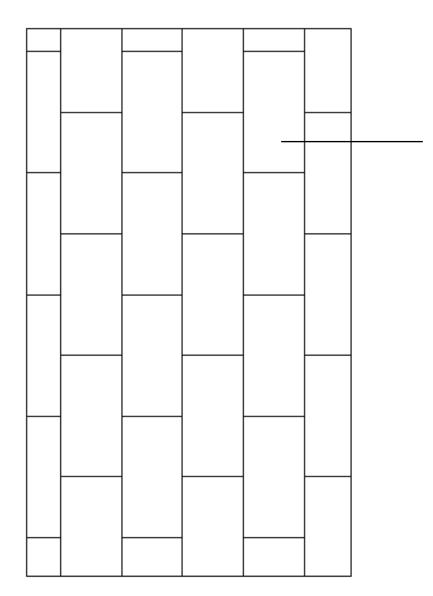
SHOWER WALLS: Ivory Stacotto 12x24 Install Vertical Offset Grout: Mapei Frost 77





SPECIFICATIONS - INC.

### BRILEY FARM LOT 5 SPEC | BATH #5 UP





SHOWER WALLS: Rhyme Ivory Staccato 12x24 Install Vertical Offset Grout: Mapei Frost 77



Kichler 45973BK Black





specifications - INC.

### BRILEY FARM LOT 5 SPEC | BATH 5 UPSTAIRS



Moen Belfield Widespread Matte Black



Kohler K-20000-0 Caxton Rectangular 20.25" Undermount





Moen Belfield Matte Black



Kohler K-26077-0 Kingston Comfort Height 2 piece elongated toilet





specifications - INC.

#### BRILEY FARM LOT 5 SPEC OFFICE, BEDROOM # 2, #4, #5 CEILING FANS



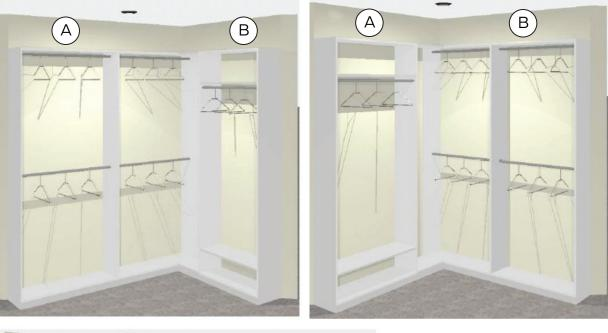
Office & Secondary Bedrooms Minka F749L-WHF 60" Flat White





Specifications - INC.

BRILEY FARM LOT 5 SPEC | SECONDARY CLOSETS \*\* UPGRADE\*\*



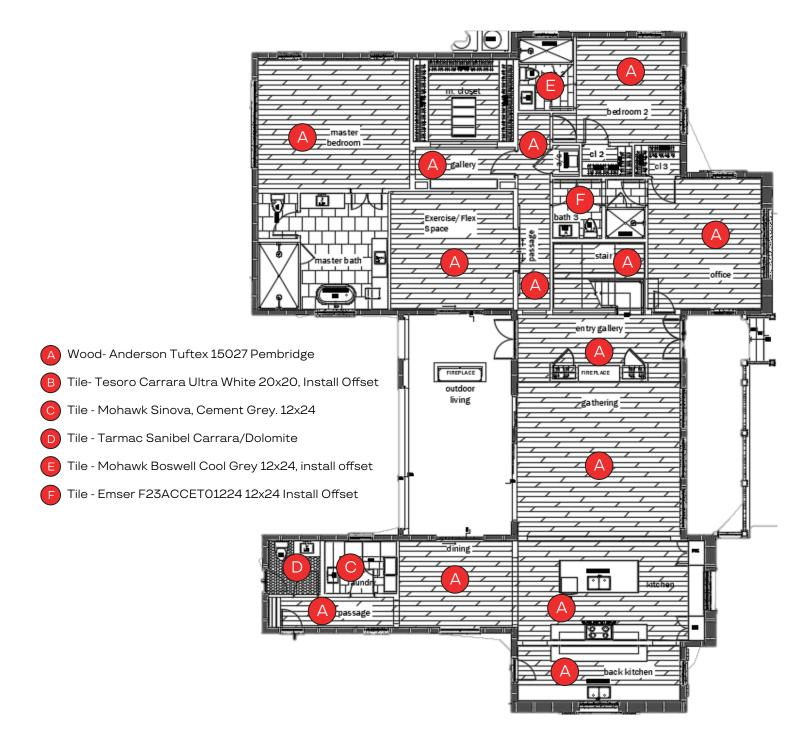






Design

### BRILEY FARM LOT 5 SPEC | FLOORING SCHEDULE - 1ST FLOOR

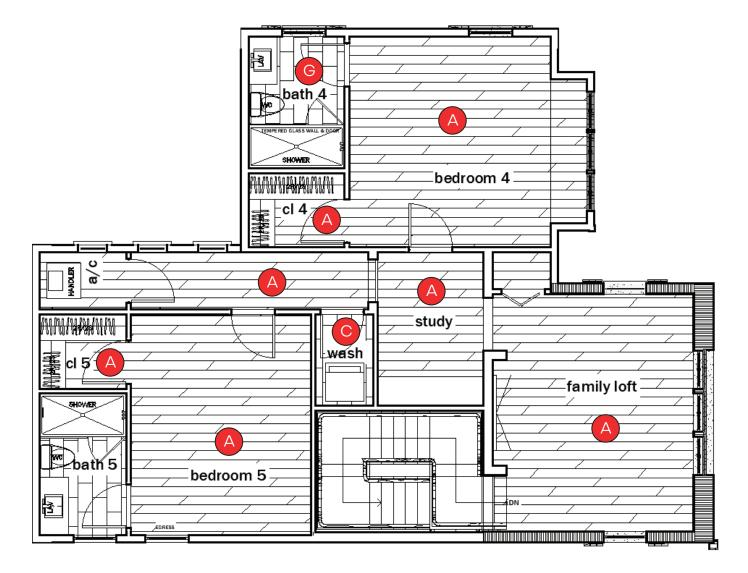




ELEMENT

Design

### BRILEY FARM LOT 5 SPEC | FLOORING SCHEDULE - 2ND FLOOR



A Wood- Anderson C Tile - Mohawk Sin

G

Wood-Anderson Tuftex 15027 Pembridge

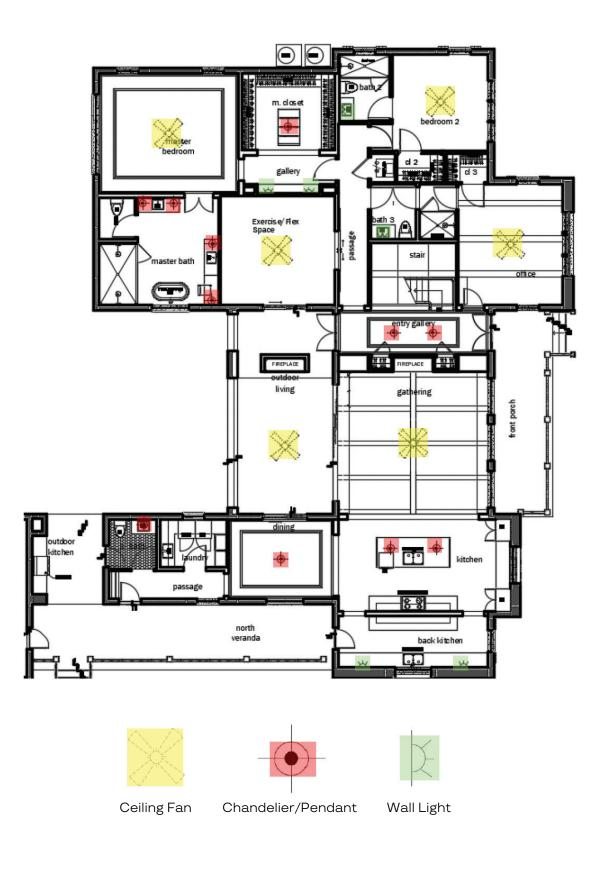
- Tile Mohawk Sinova, Cement Grey. 12x24
- Tile Emser Porto II White matte 12x24
- Tile Mohawk T839 Beaubridge Smokey Grey 12x24





Design Specifications-inc.

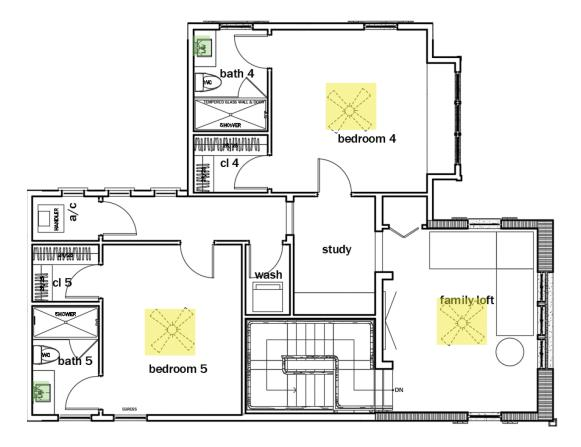
BRILEY FARM LOT 5 SPEC | 1ST FLOOR LIGHTING PLAN







Design SPECIFICATIONS-INC.







Ceiling Fan


Wall Light





Design SPECIFICATIONS - INC.

# BRILEY FARM LOT 5 SPEC | POOL PLAN







SPECIFICATIONS - INC.